## Westlaw Australia

### Finding cases by citation or party name

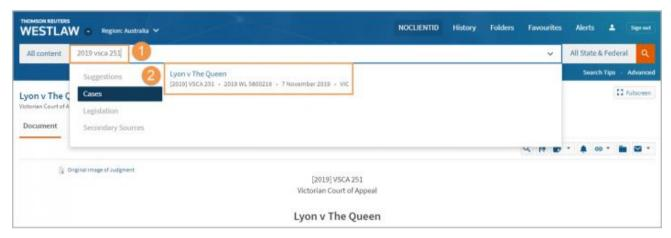


# Finding cases by citation or party name

Use the global search bar to quickly find cases by a citation or party name

#### Finding a case by citation

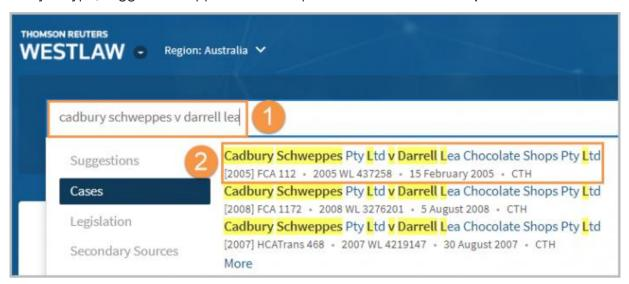
- 1. Enter the case citation into the global search bar, but do not type any square or round brackets, e.g., **2019 VSCA 251**.
- 2. As you type, Typeahead suggestions will appear in the drop-down. Select the case in the drop-down to display the case.



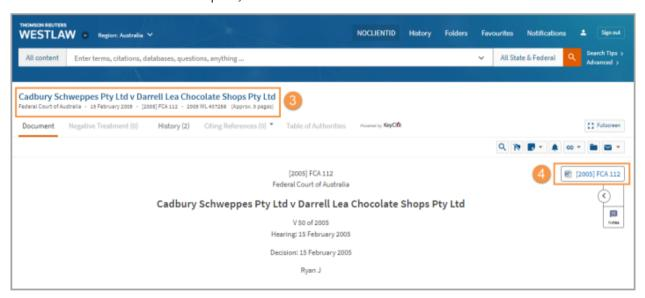


#### Finding a case by Title or Party Name

- 1. Start typing a party name or names into the global search bar, e.g., **Cadbury Schweppes v Darrell Lea Chocolate Shops.**
- 2. As you type, suggestions appear in the drop-down list. Select the required case from the list.



- 3. The case document will be displayed.
- 4. To see download the law report, click on the citation next to the word icon.



### Looking for more information?

To sign into Westlaw Australia Precision, visit https://aulaw.thomsonreuters.com

For assistance using Westlaw Precision Australia, call 1800 020 548

To request training, click https://support.thomsonreuters.com.au/request-training

For additional training materials, visit <a href="https://support.thomsonreuters.com.au/product/new-westlaw-australia">https://support.thomsonreuters.com.au/product/new-westlaw-australia</a>

